#### **American Express Company**

# **Lodging Industry Trends**

#### **EMEA**

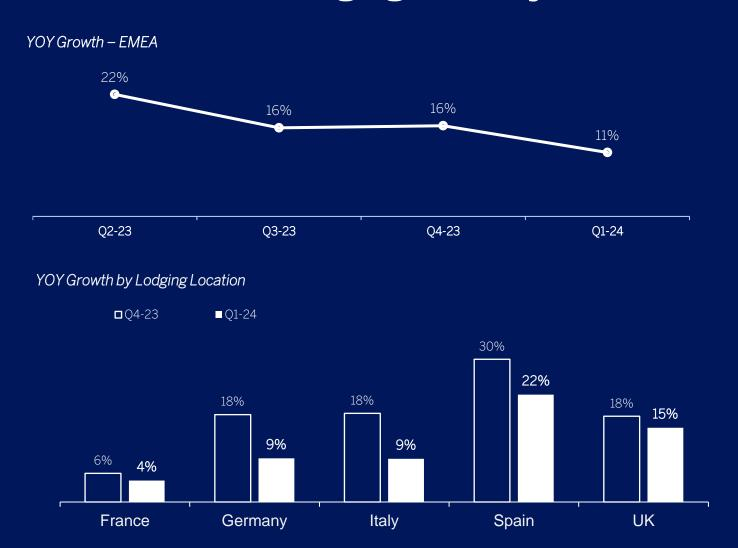
FRANCE | GERMANY | ITALY | SPAIN | UNITED KINGDOM OF GB

JAN'24 - MAR'24



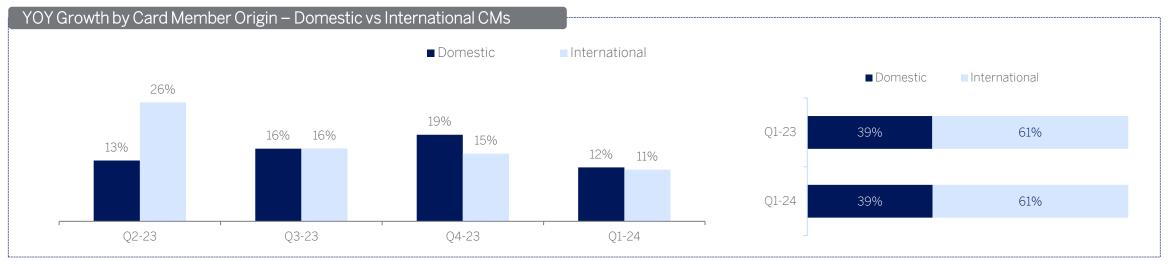


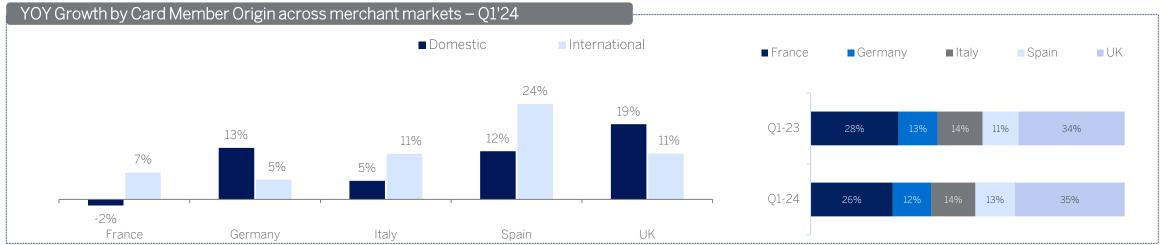
### **Lodging Industry – YOY Growth in EMEA**





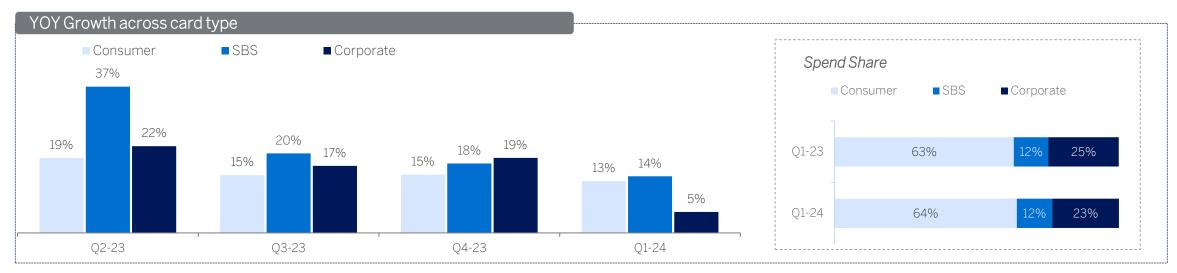
### **Domestic & International CMs - Spend Behaviour**

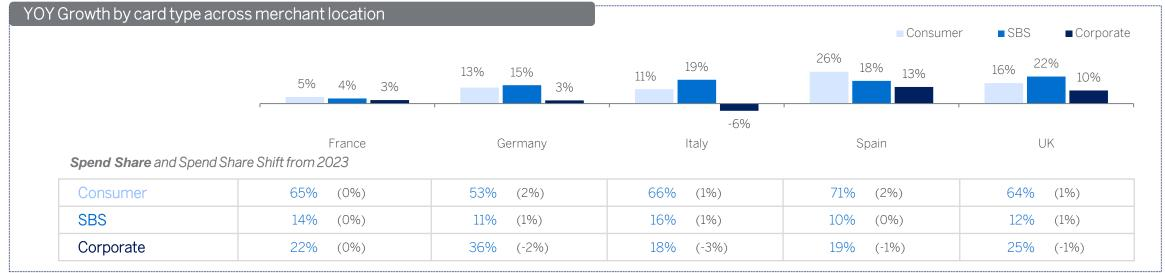




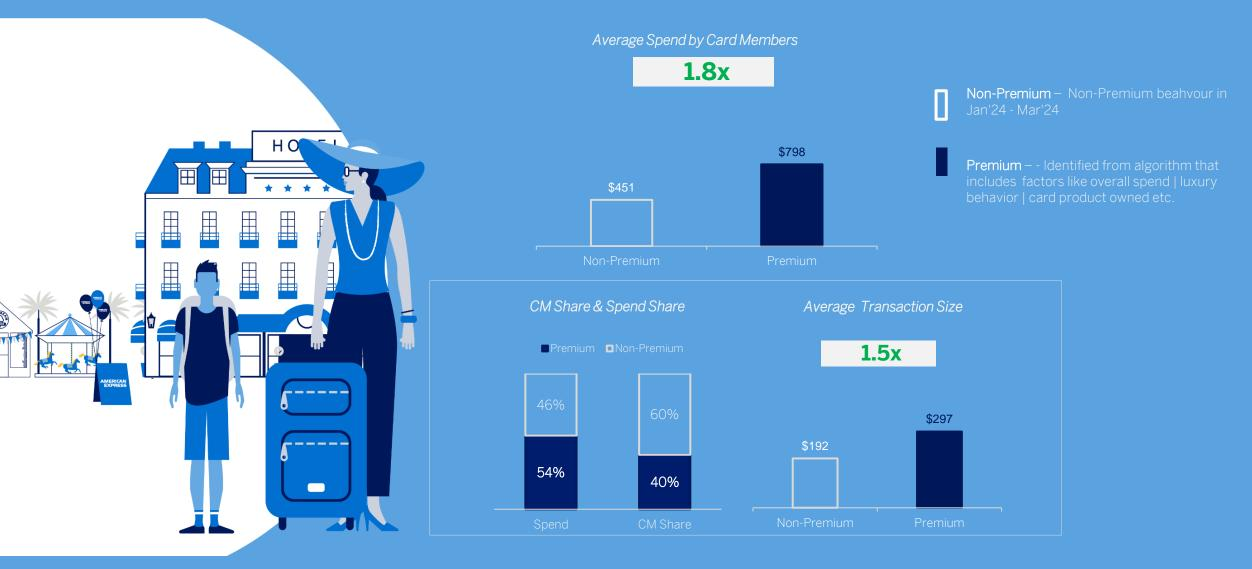
- 1. Domestic CMs Card Members who are spending at merchants in their own country.
- 2. International CMs Card Members who are spending at merchants outside their own country. (Inbound CMs)

### **Spend share and YOY Growth across Card Types**





#### **Premium CMs** spent 1.8x more than Non-Premium CMs and 1.5x more per transaction this quarter



Only Domestic Consumer & Small Business Card Members are analyze

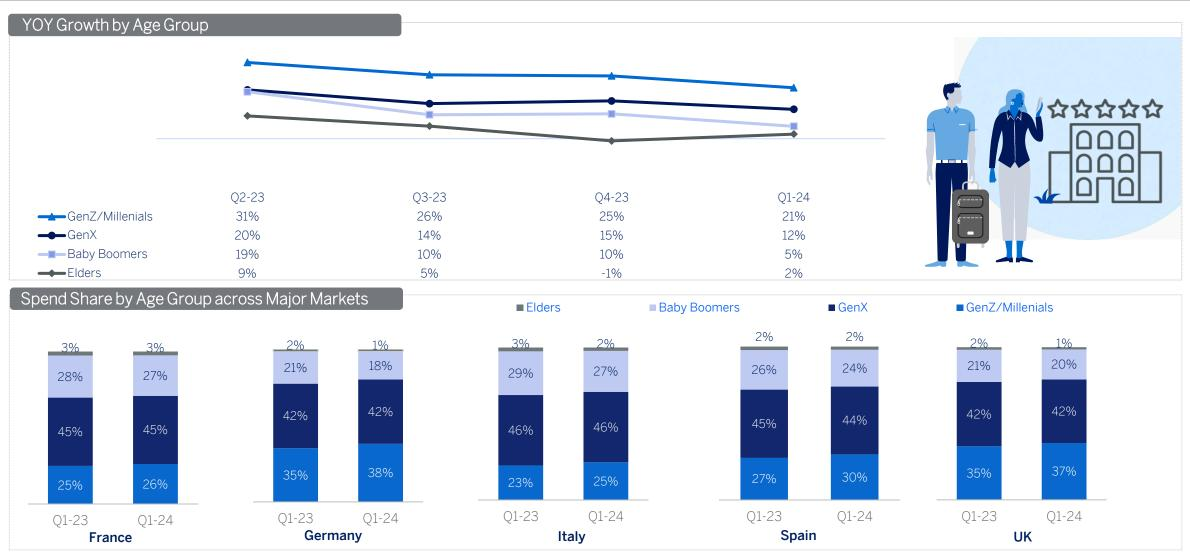
#### **Premium vs Non-Premium Card Members**



Property Tiers: Definition in Glossary

Only Domestic Consumer & Small Business Card Members are analyzed

### **YOY Growth and Spend Share across CM Age Groups**



Age Groups: Definition in Glossary

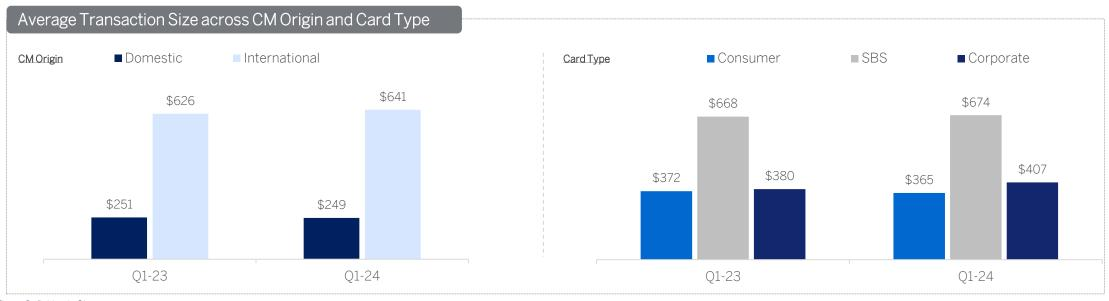
### **YOY Growth and Spend Share across Lodging Class & CM Age Groups**



Age Groups & Property Tier: Definition in Glossary

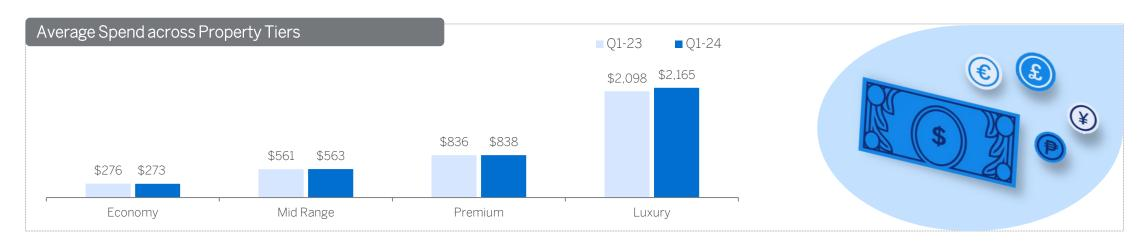
### **ATS across Property Tier, CM Origin & Card Type in EMEA**

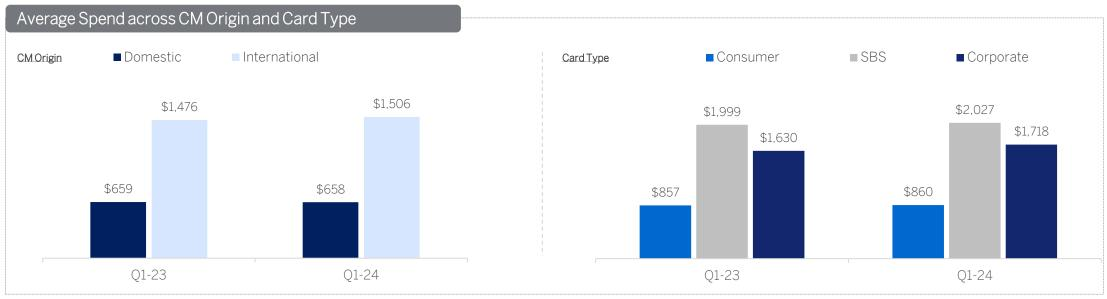




Property Tiers: Definition in Glossary

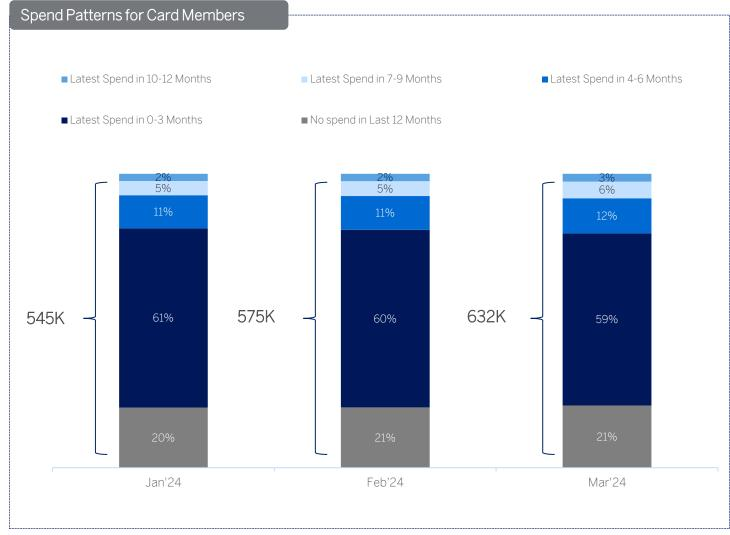
### **Average Spend across Property Tier, CM Origin & Card Type in EMEA**






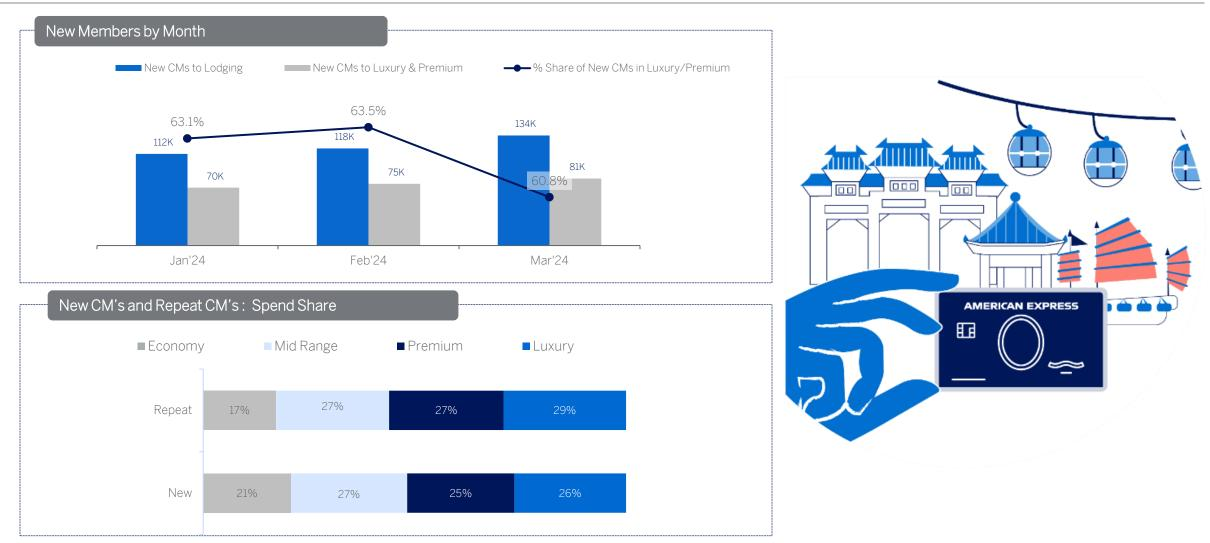
Property Tiers: Definition in Glossary

# **Card Member Spend Analysis**





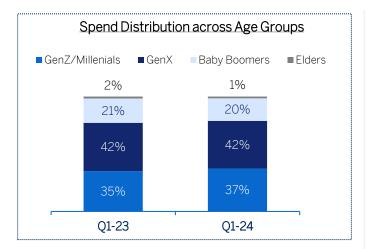
### **New and Repeat CM spending in the Lodging Industry**

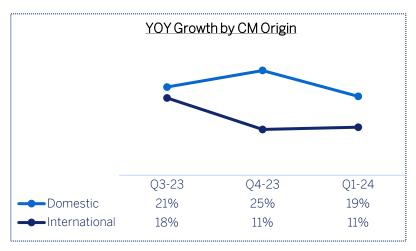


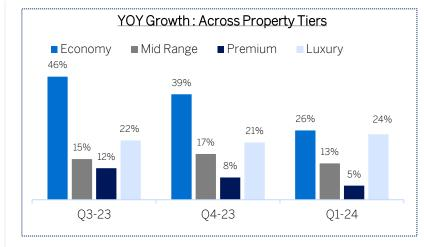
New Card Member: A Card Member who has not done any transaction in the industry in previous 12 months (only Domestic Cons & SBS Card Members) and has no transaction in 2019 as well. Repeat Card Member: A Card Member who has done at least 1 transaction in the industry in previous 12 months (only Domestic Cons & SBS Card Members)

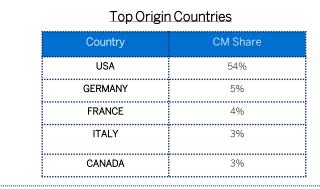
# **Country Level Deep Dive**

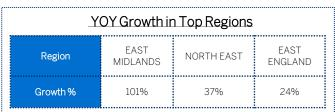
### **Deep dive analysis for UK**

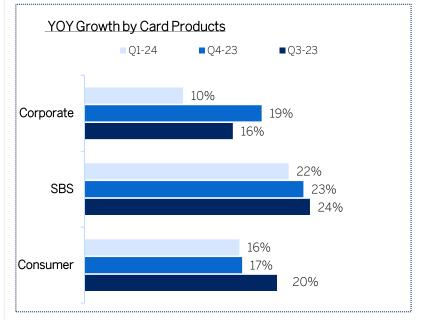


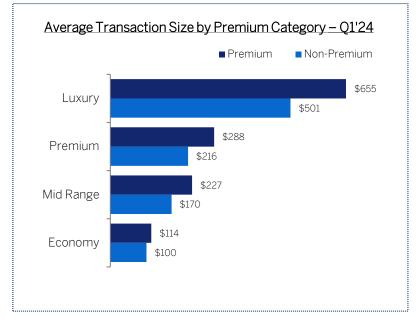




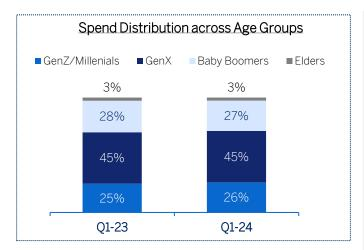


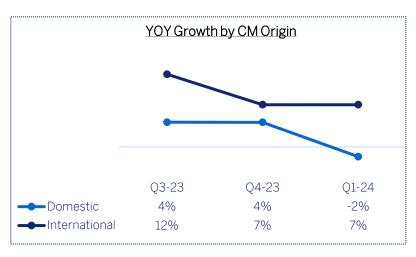


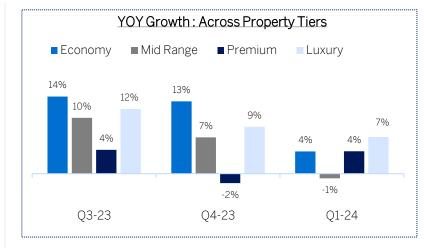


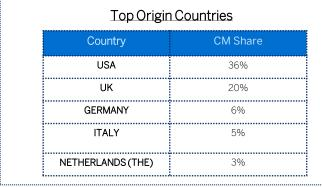


# **Deep dive analysis for France**

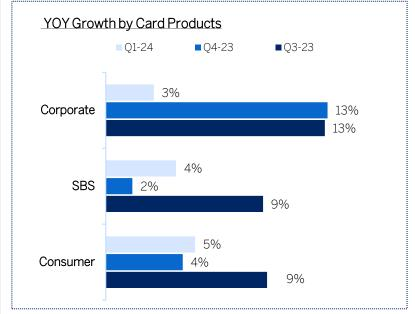


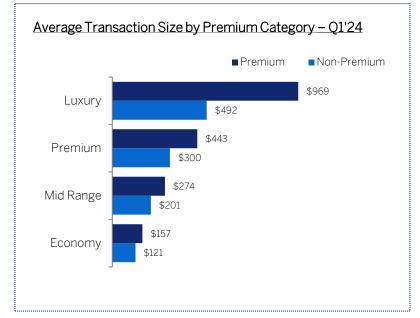




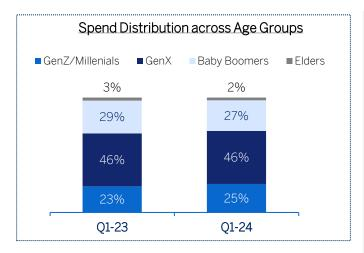


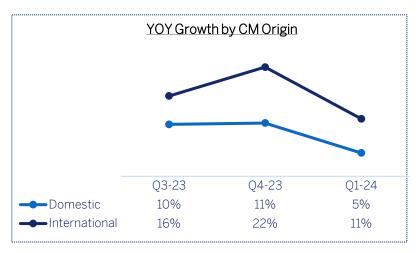


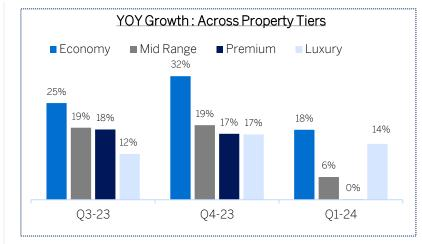


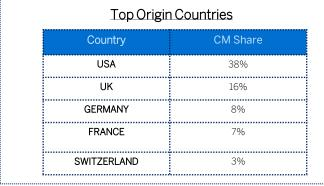


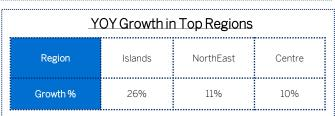
### **Deep dive analysis for Italy**

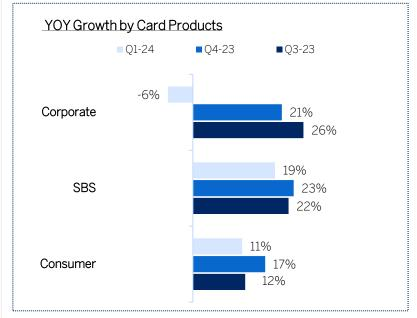


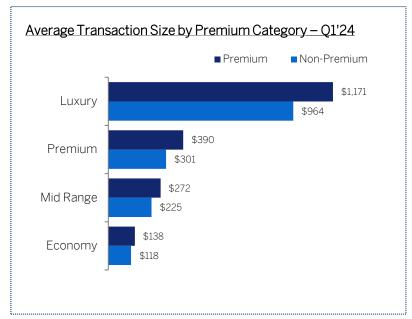




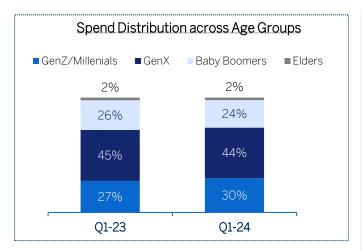


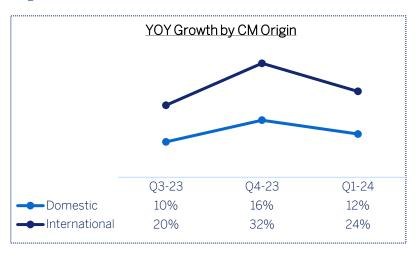


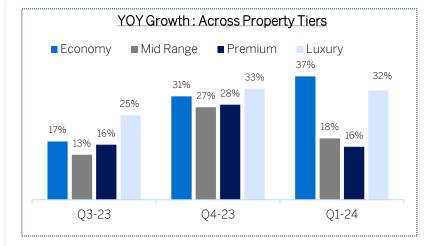


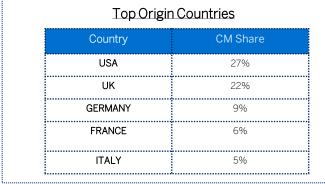


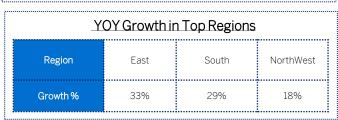
### **Deep dive analysis for Spain**

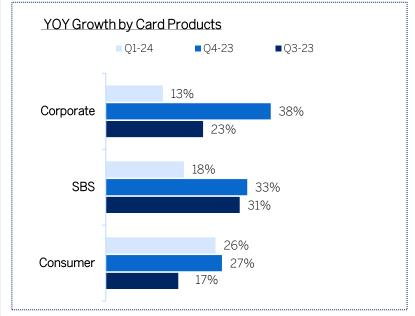


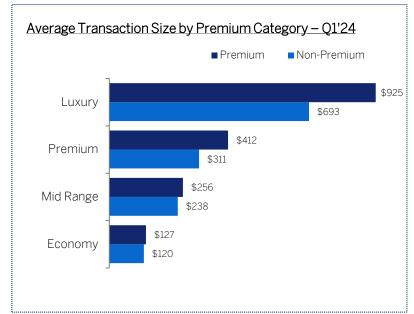




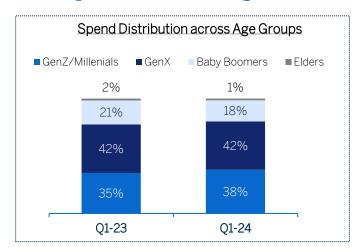


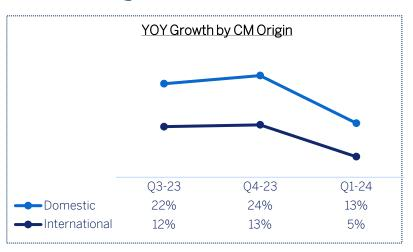


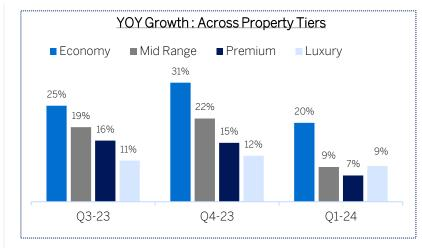


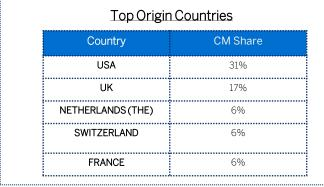


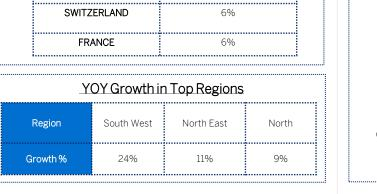
# **Deep dive analysis for Germany**

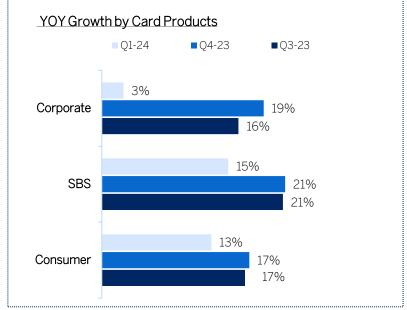


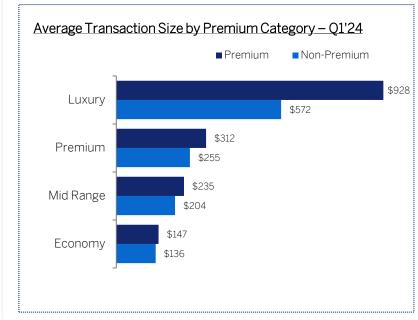




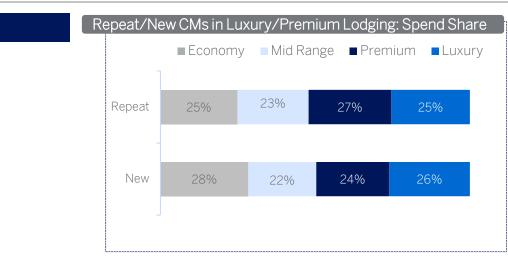




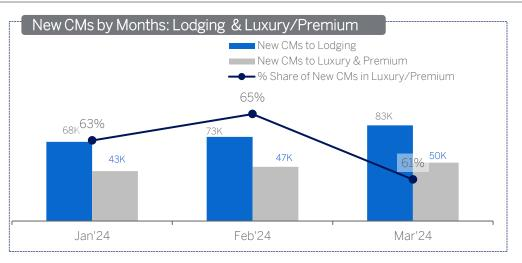


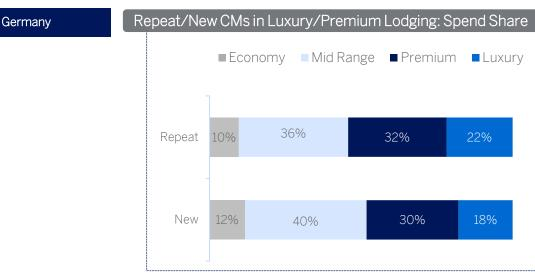


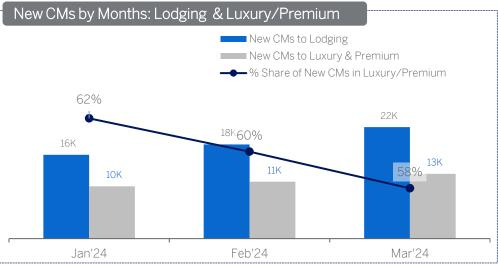
#### **Country Level - Spend Distribution for New Card Members**



UK







Above views are for Domestic Consumer & SBS Card Members only

New Card Member: A Card Member who has not done any transaction in the industry in previous 12 months (only Domestic Cons & SBS Card Members)

Repeat Card Member: A Card Member who has done at least 1 transaction in the industry in previous 12 months (only Domestic Cons & SBS Card Members)

#### **General Definitions**



Current Period is the period between Jan'24 - Mar'24 Compared with 2023 - Same quarters are compared in both periods to avoid any seasonal trends



Demand % refers to the spend achieved in the specified period as a proportion of spend for same time period in 2019



**Domestic Card Members** are the Card Members who reside in the same country as the merchant where they are transacting.



International Card Members refer to Card Members who reside in a different country from the merchant where they are transacting.



Premium Card Members are identified from an algorithm that includes multiple factors like overall spend, luxury behavior, card product owned etc.



New CM: A Card Member is "New" to the industry if he/she has not transacted in the industry in past rolling 12 months Repeat CM: A Card Member is considered "Repeat" if he/she has a transaction in the industry in past rolling 12 months New & Repeat defined for Domestic Consumer & SBS Card Members only



#### Age Distribution

- Millennials Card members who were born after 1980
- Gen X Card members who were born between 1965 and 1980
- Baby Boomers Card members who were born between 1946 and 1965
- Elders Card members who were born before 1946

All spend reported is in US Dollars (\$) and study includes Global Card Members unless specified otherwise



#### **General Definitions**



#### (Definition For APAC)

Property Tiers: SE Average Transaction is used

- Economy: Australia, Japan, Singapore, HK: 0<= SE ATS< \$300, India: 0<= SE ATS < \$100, Thailand: 0<= SE ATS < \$200
- Mid-Range: Australia, Japan: \$300<= SE ATS< \$500, Singapore, HK: \$300<= SE ATS< \$700, India: \$100<= SE ATS<\$250, Thailand: \$200<= SE ATS<\$350
- **Premium:** *Australia, Japan*: \$500 <= SE ATS< \$800, *Singapore, HK*: \$700<= SE ATS< \$1000, *India*: \$250<= SE ATS<\$500, Thailand: \$350<= SE ATS<\$550
- Luxury: Australia, Japan: \$SE ATS>= \$800, Singapore, HK: SE ATS>= \$1000, India: SE ATS>= \$500, Thailand: SE ATS>= \$550



#### (Definition For EMEA & US)

Property Tiers: Properties are tagged using STR classification, wherever matched. Otherwise, SE Average Transaction Size is used

- Economy: Economy chain scale segment as per STR or 0<= SE Average Transaction Size < \$200
- Mid-Range: Midscale or Upper Midscale chain segment as per STR or \$200<= SE Average Transaction Size < \$500
- Premium: Upscale or Upper Upscale chain segment as per STR or \$500<= SE Average Transaction Size < \$800
- Luxury: Luxury chain segment as per STR or SE Average Transaction Size >=\$800

All spend reported is in US Dollars (\$) and study includes Global Card Members unless specified otherwise

# **General Definitions | ATS Classification**



#### Canada

- Economy: Economy chain scale segment as per STR or 0<= SE Average Transaction Size < \$115
- Mid-Range: Midscale or Upper Midscale chain segment as per STR or \$115<= SE Average Transaction Size < \$230
- Premium: Upscale or Upper Upscale chain segment as per STR or \$230<= SE Average Transaction Size < \$625
- Luxury: Luxury chain segment as per STR or SE Average Transaction Size >=\$625



#### Mexico

- Economy: 0<= SE Average Transaction Size < \$75
- Mid-Range: \$75<= SE Average Transaction Size < \$170
- Premium: \$170<= SE Average Transaction Size < \$680
- Luxury: SE Average Transaction Size >= \$680



#### Argentina

- Economy: 0<= SE Average Transaction Size < \$30
- Mid-Range: \$30<= SE Average Transaction Size < \$100
- Premium: \$100<= SE Average Transaction Size < \$360
- Luxury: SE Average Transaction Size >=\$360



#### Puerto Rico & Caribbean Islands (PR &C)\*

- Economy: 0<= SE Average Transaction Size < \$280
- Mid-Range: \$280<= SE Average Transaction Size < \$675
- Premium: \$675<= SE Average Transaction Size < \$2700
- Luxury: SE Average Transaction Size >=\$2700

\*PR&C includes Aruba, Bahamas, Cayman Islands, SINT MAARTEN, Jamaica, TURKS AND CAICOS ISLANDS, SAINT KITTS AND NEVIS, Barbados, VIRGIN ISLANDS (BRITISH), SAINT LUCIA, Anguilla, Grenada, Bermuda, Guyana, SAINT VINCENT & THE GRENADINES, Trinidad and Tobago, Montserrat, Guadeloupe, Antigua and Barbuda, Suriname, Dominica, Bolivia, Puerto Rico

